

A2460 ALPHA LITE LED Panel Light Data Sheet



Specifications

0.5W 5050 PKG LED

2,900~6,000 (VCT)

CRI 98 / TLCI 98

0~100 (16-bit)

135

571 x 240 / 22.5 x 9.5

5-Pin DMX In and Out

DMX512/RDM

Supported

300

-20~45

9.7/21.4

10.9/24

IP20

Dimming / CCT

AC 100-240V / 50~60Hz

685 x 320 x 170 / 27 x 12.6 x 6.7

781 x 434 x 170 / 30.8 x 17.1 x 6.7

Smart Touch LCD Controller

DMX512 Wireless / RDM Wireless

50,000

LED Chip Type

White Light (K)

Dimming (%)

Beam Angle (°)

Signal Control

Individual Control Supported Protocol

Channel Function

(mm/inch) (WHD) Body Weight (kg/lbs)

Protection Class

Power Input Voltage

Power Consumption (W)

Ambient Temperature Operation (°C)

Body Dimensions (mm/inch) (WHD)

Full Dimensions with Manual Yoke

Full Weight with Manual Yoke (kg/lbs)

Color Rendition (%)

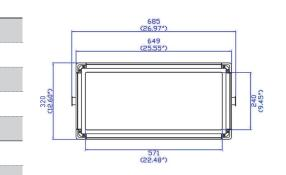
Estimated LED Lifetime (hours)

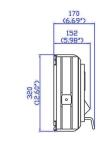
Light Aperture Size (mm/inch)

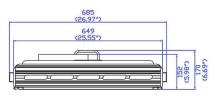
(Optional) Supported Protocol

Remote DeviceManagement

Dimension







Photometric Diagram

A2460	Distance	Value	illuminance
5600K	3m (135°)	788	Lux
	5m (135°)	310	Lux
	7m (135°)	164	Lux
	9m (135°)	104	Lux

WWW.ALPHA-LITE.NET





